

NAGINDAS KHANDWALA COLLEGE (EMPOWERED AUTONOMOUS)

1.4.2

Student Feedback

2023-2024



Feedback Analysis Report: 2023-2024

IQAC takes student feedback on a 5-point Likert Scale based on the following points on Teaching Learning:

Q1: Does the teacher well prepared for the class?

Q2: Is the teacher accessible and willing to discuss the course contents and any problems?

Q3: Does the teacher use innovative methods for better learning?

Q4: Does the teacher suggest any reference books for extra learning?

Q5: Was the teacher able to explain the concepts clearly?

Feedback is taken semester-wise and the analysed Semester-wise.

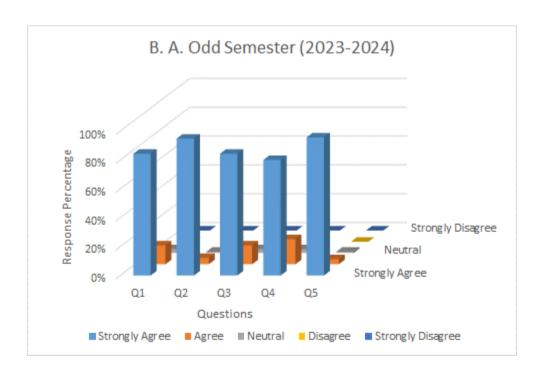
Feedback is analysed and the happiness index/quotient is calculated based on the satisfaction ratio. Satisfaction ratio is calculated to understand students' feedback. The ratio indicates the number of students who were satisfied for each unsatisfied student. Meaning that the higher the ratio the better is the Happiness Quotient of students. Measures to improve the happiness index are taken.



FEEDBACK ANALYSIS: B. A.

Odd Semester

	Strongly Agree	Agree	Neutral	Disagree	Strongly Disagree
Q1	97	15	3	0	0
Q2	109	5	1	0	0
Q3	97	15	3	0	0
Q4	92	20	3	0	0
Q5	110	4	1	0	0

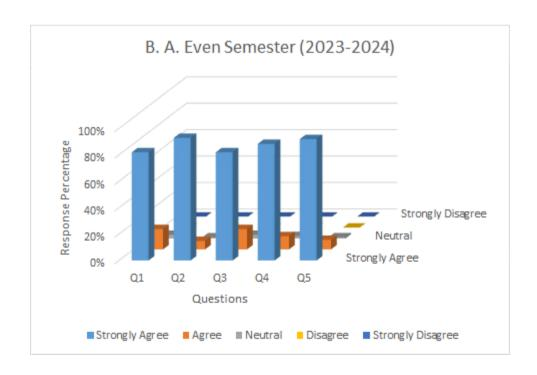




Even Semester

Total Number of Responses: 110

	Strongly Agree	Agree	Neutral	Disagree	Strongly Disagree
Q1	90	17	3	0	0
Q2	102	7	1	0	0
Q3	90	17	3	0	0
Q4	97	11	2	0	0
Q5	101	8	1	0	0



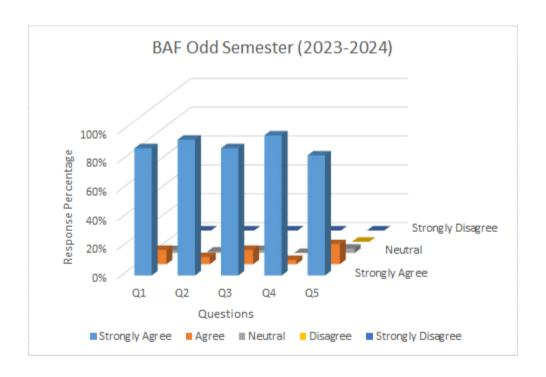
Analysis:



FEEDBACK ANALYSIS: BAF

Odd Semester

	Strongly Agree	Agree	Neutral	Disagree	Strongly Disagree
Q1	89	10	2	0	0
Q2	95	5	1	0	0
Q3	89	10	2	0	0
Q4	98	3	0	0	0
Q5	84	14	3	0	0

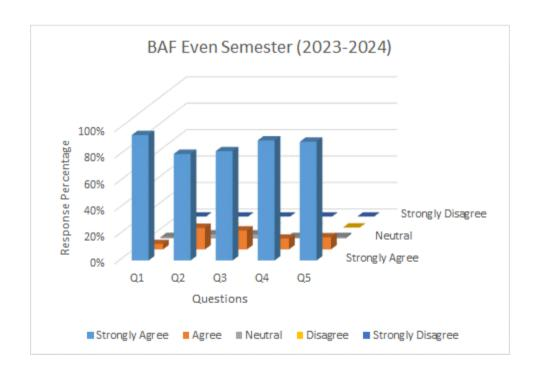




Even Semester

Total Number of Responses: 98

	Strongly Agree	Agree	Neutral	Disagree	Strongly Disagree
Q1	93	4	1	0	0
Q2	79	16	3	0	0
Q3	81	14	3	0	0
Q4	89	8	1	0	0
Q5	88	9	1	0	0



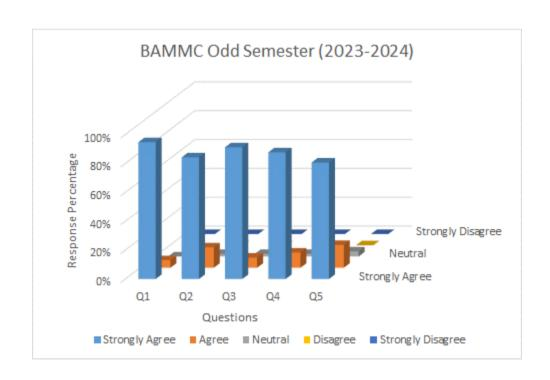
Analysis:



FEEDBACK ANALYSIS: BAMMC

Odd Semester

	Strongly Agree	Agree	Neutral	Disagree	Strongly Disagree
Q1	54	3	0	0	0
Q2	48	8	1	0	0
Q3	52	4	1	0	0
Q4	50	6	1	0	0
Q5	46	9	2	0	0

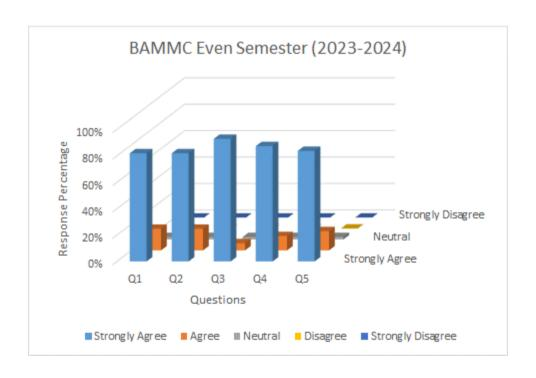




Even Semester

Total Number of Responses: 55

	Strongly Agree	Agree	Neutral	Disagree	Strongly Disagree
Q1	45	9	1	0	0
Q2	45	9	1	0	0
Q3	51	3	1	0	0
Q4	48	6	1	0	0
Q5	46	8	1	0	0



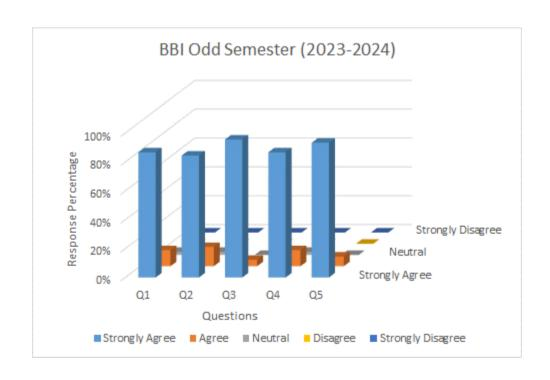
Analysis:



FEEDBACK ANALYSIS: BBI

Odd Semester

	Strongly Agree	Agree	Neutral	Disagree	Strongly Disagree
Q1	39	5	1	0	0
Q2	38	6	1	0	0
Q3	43	2	0	0	0
Q4	39	5	1	0	0
Q5	42	3	0	0	0

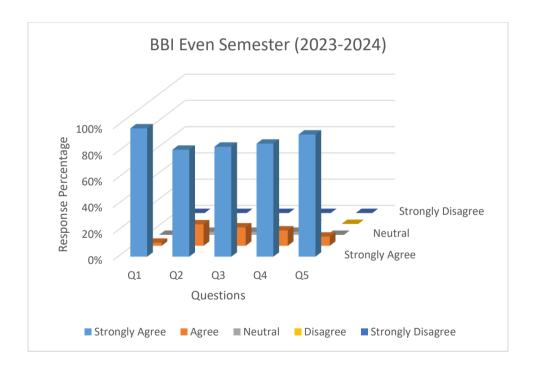




Even Semester

Total Number of Responses: 43

	Strongly Agree	Agree	Neutral	Disagree	Strongly Disagree
Q1	42	1	0	0	0
Q2	35	7	1	0	0
Q3	36	6	1	0	0
Q4	37	5	1	0	0
Q5	40	3	0	0	0



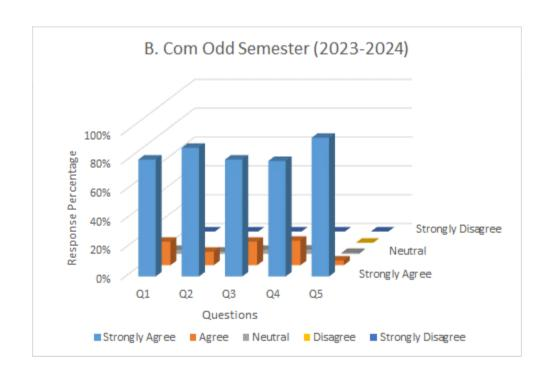
Analysis:



FEEDBACK ANALYSIS: B. Com

Odd Semester

	Strongly Agree	Agree	Neutral	Disagree	Strongly Disagree
Q1	348	70	12	0	0
Q2	383	40	7	0	0
Q3	348	70	12	0	0
Q4	344	73	13	0	0
Q5	413	14	3	0	0

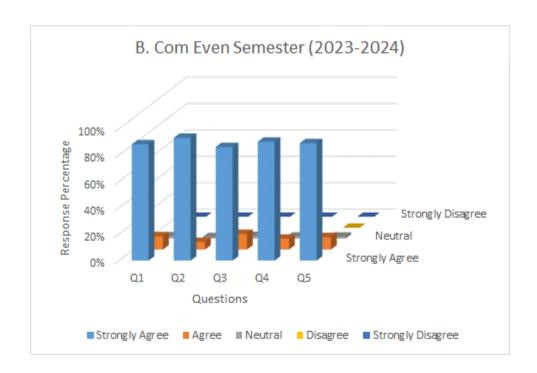




Even Semester

Total Number of Responses: 445

	Strongly Agree	Agree	Neutral	Disagree	Strongly Disagree
Q1	392	45	8	0	0
Q2	414	26	5	0	0
Q3	383	53	9	0	0
Q4	401	37	7	0	0
Q5	396	42	7	0	0



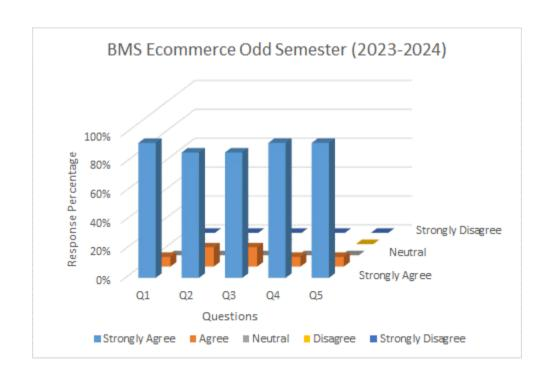
Analysis:



FEEDBACK ANALYSIS: BMS Ecommerce

Odd Semester

	Strongly Agree	Agree	Neutral	Disagree	Strongly Disagree
Q1	14	1	0	0	0
Q2	13	2	0	0	0
Q3	13	2	0	0	0
Q4	14	1	0	0	0
Q5	14	1	0	0	0

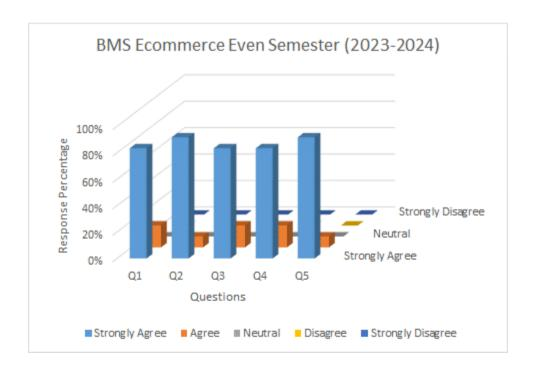




Even Semester

Total Number of Responses: 12

	Strongly Agree	Agree	Neutral	Disagree	Strongly Disagree
Q1	10	2	0	0	0
Q2	11	1	0	0	0
Q3	10	2	0	0	0
Q4	10	2	0	0	0
Q5	11	1	0	0	0



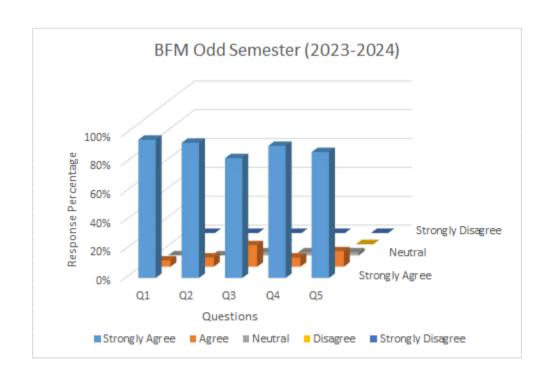
Analysis:



FEEDBACK ANALYSIS: BFM

Odd Semester

	Strongly Agree	Agree	Neutral	Disagree	Strongly Disagree
Q1	45	2	0	0	0
Q2	44	3	0	0	0
Q3	39	7	1	0	0
Q4	43	3	1	0	0
Q5	41	5	1	0	0

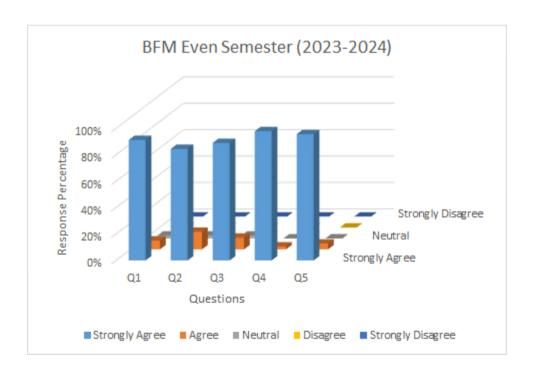




Even Semester

Total Number of Responses: 45

	Strongly Agree	Agree	Neutral	Disagree	Strongly Disagree
Q1	41	3	1	0	0
Q2	38	6	1	0	0
Q3	40	4	1	0	0
Q4	44	1	0	0	0
Q5	43	2	0	0	0



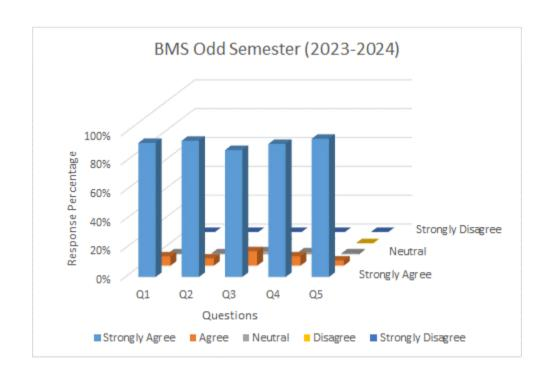
Analysis:



FEEDBACK ANALYSIS: BMS

Odd Semester

	Strongly Agree	Agree	Neutral	Disagree	Strongly Disagree
Q1	130	9	1	0	0
Q2	132	7	1	0	0
Q3	123	14	3	0	0
Q4	129	9	2	0	0
Q5	134	5	1	0	0

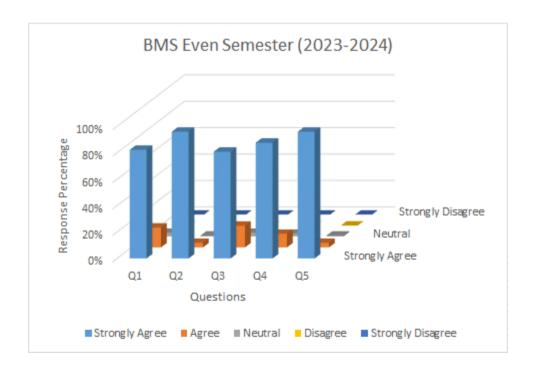




Even Semester

Total Number of Responses: 146

	Strongly Agree	Agree	Neutral	Disagree	Strongly Disagree
Q1	120	22	4	0	0
Q2	140	5	1	0	0
Q3	118	24	4	0	0
Q4	128	15	3	0	0
Q5	140	5	1	0	0



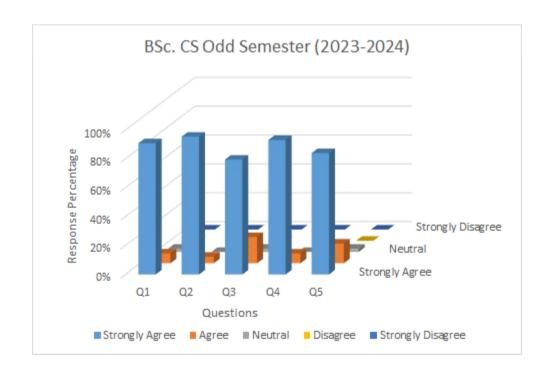
Analysis:



FEEDBACK ANALYSIS: BSc. CS

Odd Semester

	Strongly Agree	Agree	Neutral	Disagree	Strongly Disagree
Q1	40	3	1	0	0
Q2	42	2	0	0	0
Q3	35	8	1	0	0
Q4	41	3	0	0	0
Q5	37	6	1	0	0

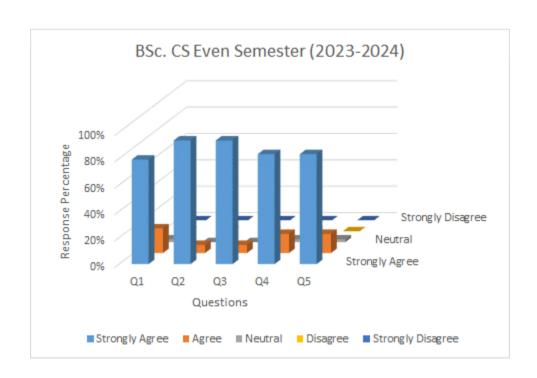




Even Semester

Total Number of Responses: 48

	Strongly Agree	Agree	Neutral	Disagree	Strongly Disagree
Q1	38	9	1	0	0
Q2	45	3	0	0	0
Q3	45	3	0	0	0
Q4	40	7	1	0	0
Q5	40	7	1	0	0



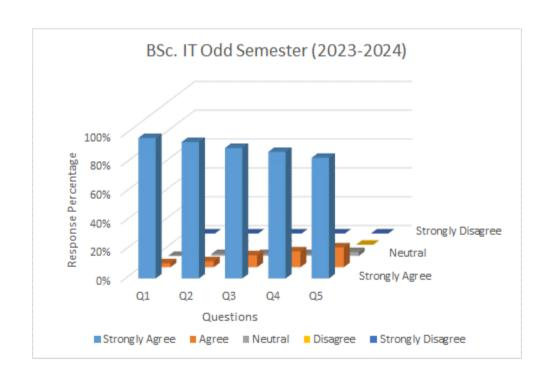
Analysis:



FEEDBACK ANALYSIS: BSc. IT

Odd Semester

	Strongly Agree	Agree	Neutral	Disagree	Strongly Disagree
Q1	71	2	0	0	0
Q2	69	3	1	0	0
Q3	66	6	1	0	0
Q4	64	8	1	0	0
Q5	61	10	2	0	0

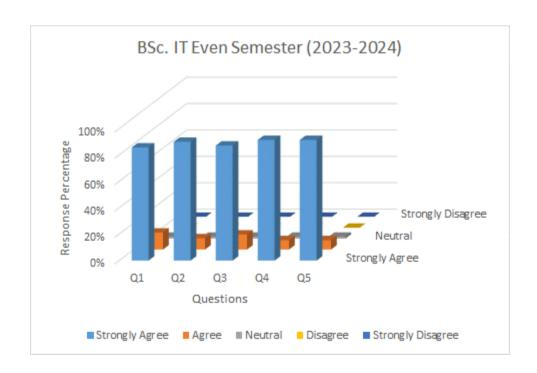




Even Semester

Total Number of Responses: 70

	Strongly Agree	Agree	Neutral	Disagree	Strongly Disagree
Q1	60	9	1	0	0
Q2	63	6	1	0	0
Q3	61	8	1	0	0
Q4	64	5	1	0	0
Q5	64	5	1	0	0



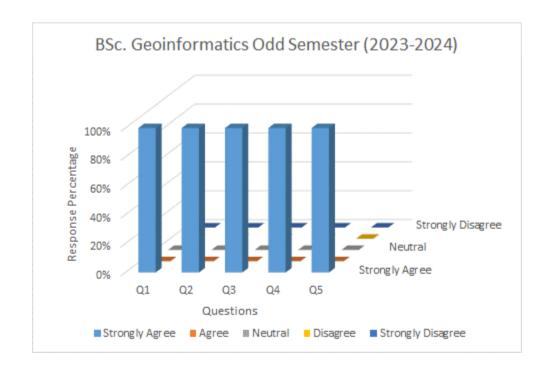
Analysis:



FEEDBACK ANALYSIS: BSc. Geoinformatics

Odd Semester

	Strongly Agree	Agree	Neutral	Disagree	Strongly Disagree
Q1	3	0	0	0	0
Q2	3	0	0	0	0
Q3	3	0	0	0	0
Q4	3	0	0	0	0
Q5	3	0	0	0	0

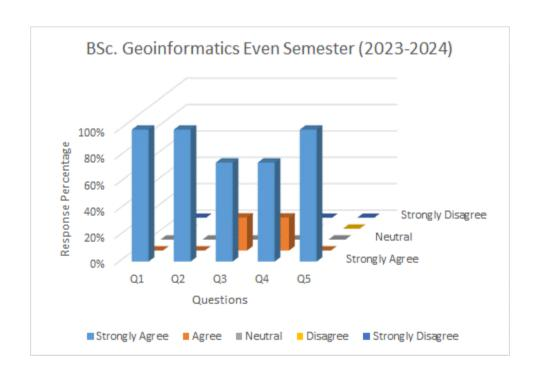




Even Semester

Total Number of Responses: 4

	Strongly Agree	Agree	Neutral	Disagree	Strongly Disagree
Q1	4	0	0	0	0
Q2	4	0	0	0	0
Q3	3	1	0	0	0
Q4	3	1	0	0	0
Q5	4	0	0	0	0



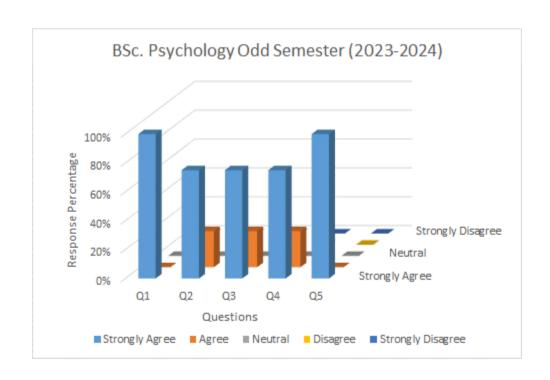
Analysis:



FEEDBACK ANALYSIS: BSc. Psychology

Odd Semester

	Strongly Agree	Agree	Neutral	Disagree	Strongly Disagree
Q1	4	0	0	0	0
Q2	3	1	0	0	0
Q3	3	1	0	0	0
Q4	3	1	0	0	0
Q5	4	0	0	0	0

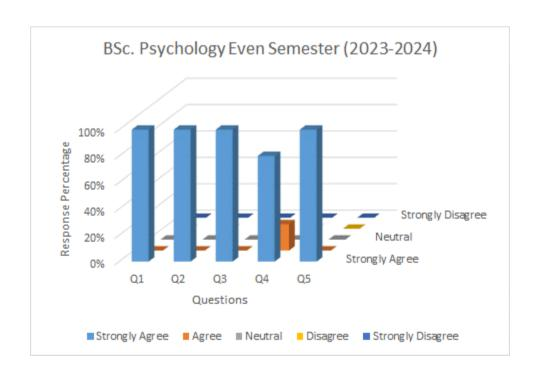




Even Semester

Total Number of Responses: 5

	Strongly Agree	Agree	Neutral	Disagree	Strongly Disagree
Q1	5	0	0	0	0
Q2	5	0	0	0	0
Q3	5	0	0	0	0
Q4	4	1	0	0	0
Q5	5	0	0	0	0



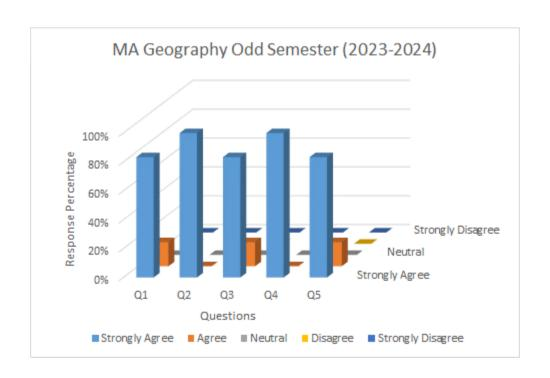
Analysis:



FEEDBACK ANALYSIS: MA Geography

Odd Semester

	Strongly Agree	Agree	Neutral	Disagree	Strongly Disagree
Q1	5	1	0	0	0
Q2	6	0	0	0	0
Q3	5	1	0	0	0
Q4	6	0	0	0	0
Q5	5	1	0	0	0

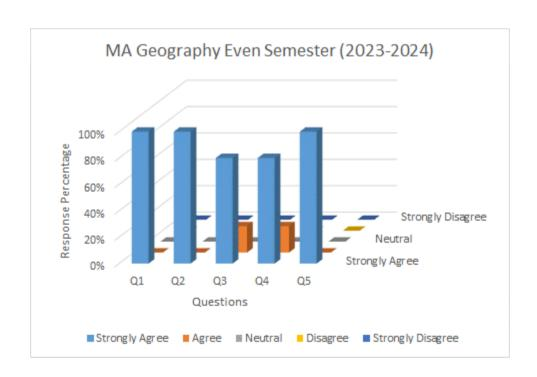




Even Semester

Total Number of Responses: 05

	Strongly Agree	Agree	Neutral	Disagree	Strongly Disagree
Q1	5	0	0	0	0
Q2	5	0	0	0	0
Q3	4	1	0	0	0
Q4	4	1	0	0	0
Q5	5	0	0	0	0



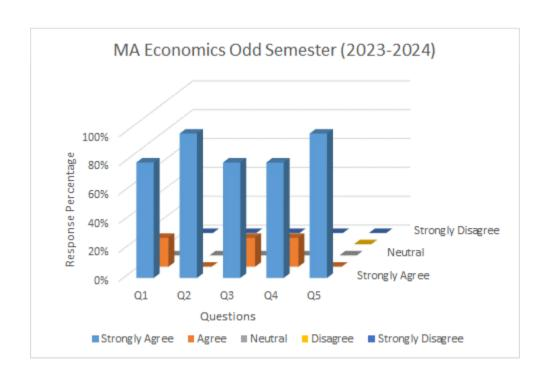
Analysis:



FEEDBACK ANALYSIS: MA Economics

Odd Semester

	Strongly Agree	Agree	Neutral	Disagree	Strongly Disagree
Q1	4	1	0	0	0
Q2	5	0	0	0	0
Q3	4	1	0	0	0
Q4	4	1	0	0	0
Q5	5	0	0	0	0

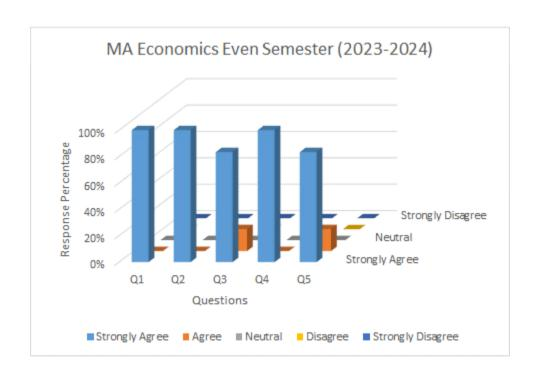




Even Semester

Total Number of Responses: 06

	Strongly Agree	Agree	Neutral	Disagree	Strongly Disagree
Q1	6	0	0	0	0
Q2	6	0	0	0	0
Q3	5	1	0	0	0
Q4	6	0	0	0	0
Q5	5	1	0	0	0



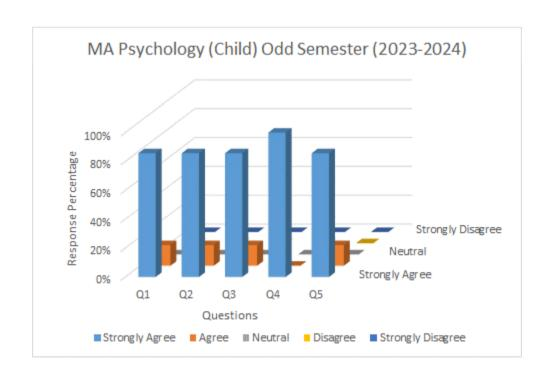
Analysis:



FEEDBACK ANALYSIS: MA Psychology (Child)

Odd Semester

	Strongly Agree	Agree	Neutral	Disagree	Strongly Disagree
Q1	6	1	0	0	0
Q2	6	1	0	0	0
Q3	6	1	0	0	0
Q4	7	0	0	0	0
Q5	6	1	0	0	0

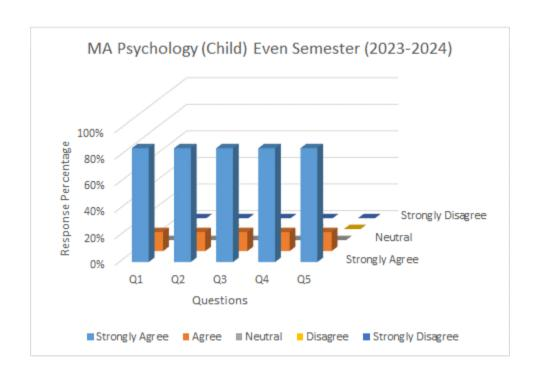




Even Semester

Total Number of Responses: 07

	Strongly Agree	Agree	Neutral	Disagree	Strongly Disagree
Q1	6	1	0	0	0
Q2	6	1	0	0	0
Q3	6	1	0	0	0
Q4	6	1	0	0	0
Q5	6	1	0	0	0



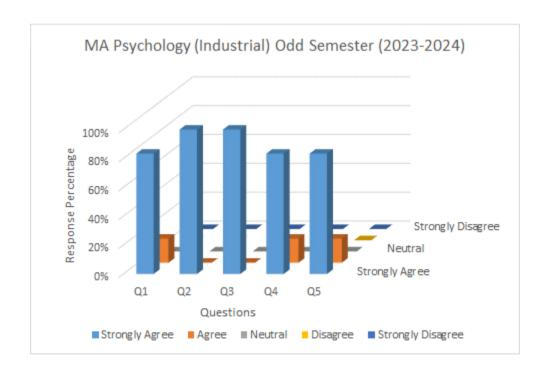
Analysis:



FEEDBACK ANALYSIS: MA Psychology (Industrial)

Odd Semester

	Strongly Agree	Agree	Neutral	Disagree	Strongly Disagree
Q1	5	1	0	0	0
Q2	6	0	0	0	0
Q3	6	0	0	0	0
Q4	5	1	0	0	0
Q5	5	1	0	0	0

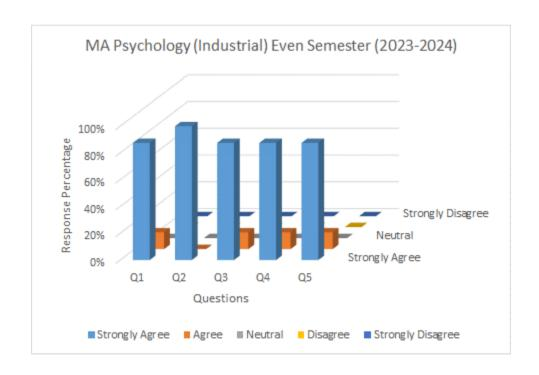




Even Semester

Total Number of Responses: 08

	Strongly Agree	Agree	Neutral	Disagree	Strongly Disagree
Q1	7	1	0	0	0
Q2	8	0	0	0	0
Q3	7	1	0	0	0
Q4	7	1	0	0	0
Q5	7	1	0	0	0



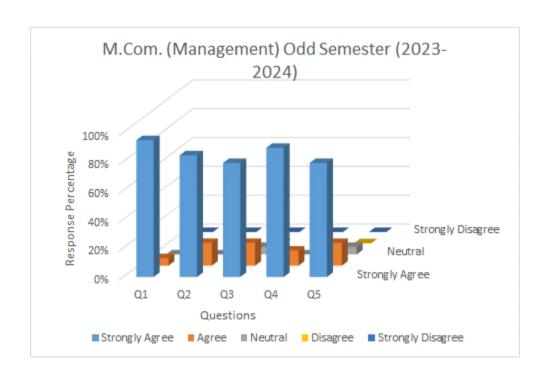
Analysis:



FEEDBACK ANALYSIS: M.Com. (Management)

Odd Semester

	Strongly Agree	Agree	Neutral	Disagree	Strongly Disagree
Q1	18	1	0	0	0
Q2	16	3	0	0	0
Q3	15	3	1	0	0
Q4	17	2	0	0	0
Q5	15	3	1	0	0

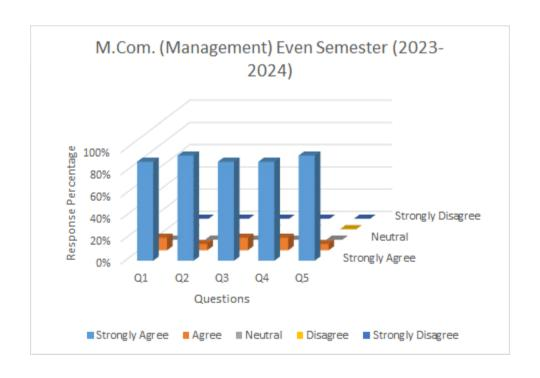




Even Semester

Total Number of Responses: 18

	Strongly Agree	Agree	Neutral	Disagree	Strongly Disagree
Q1	16	2	0	0	0
Q2	17	1	0	0	0
Q3	16	2	0	0	0
Q4	16	2	0	0	0
Q5	17	1	0	0	0



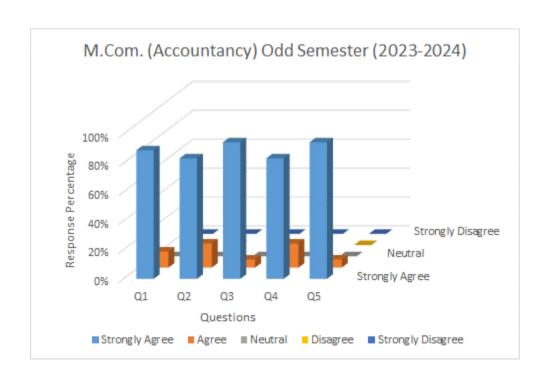
Analysis:



FEEDBACK ANALYSIS: M.Com. (Accountancy)

Odd Semester

	Strongly Agree	Agree	Neutral	Disagree	Strongly Disagree
Q1	16	2	0	0	0
Q2	15	3	0	0	0
Q3	17	1	0	0	0
Q4	15	3	0	0	0
Q5	17	1	0	0	0

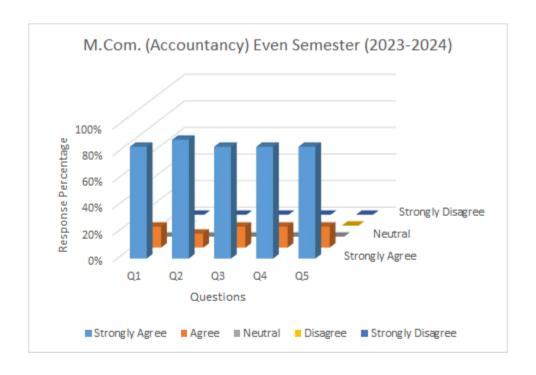




Even Semester

Total Number of Responses: 19

	Strongly Agree	Agree	Neutral	Disagree	Strongly Disagree
Q1	16	3	0	0	0
Q2	17	2	0	0	0
Q3	16	3	0	0	0
Q4	16	3	0	0	0
Q5	16	3	0	0	0



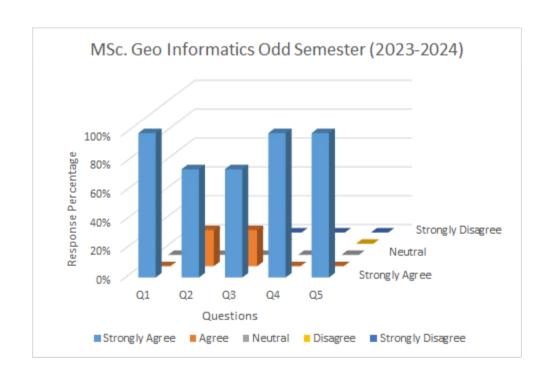
Analysis:



FEEDBACK ANALYSIS: MSc. Geo Informatics

Odd Semester

	Strongly Agree	Agree	Neutral	Disagree	Strongly Disagree
Q1	4	0	0	0	0
Q2	3	1	0	0	0
Q3	3	1	0	0	0
Q4	4	0	0	0	0
Q5	4	0	0	0	0

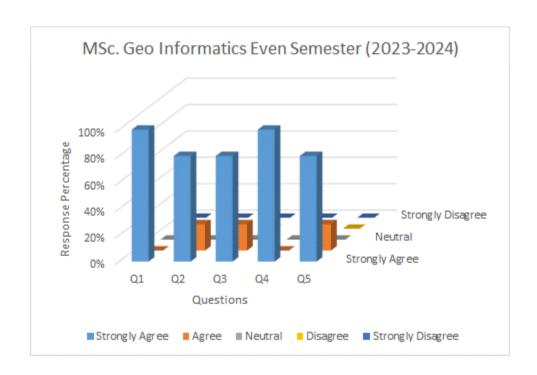




Even Semester

Total Number of Responses: 05

	Strongly Agree	Agree	Neutral	Disagree	Strongly Disagree
Q1	5	0	0	0	0
Q2	4	1	0	0	0
Q3	4	1	0	0	0
Q4	5	0	0	0	0
Q5	4	1	0	0	0



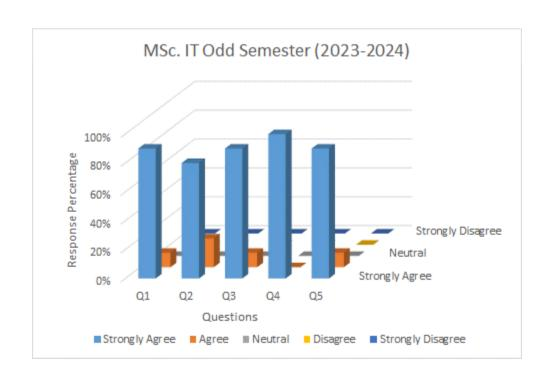
Analysis:



FEEDBACK ANALYSIS: MSc. IT

Odd Semester

	Strongly Agree	Agree	Neutral	Disagree	Strongly Disagree
Q1	9	1	0	0	0
Q2	8	2	0	0	0
Q3	9	1	0	0	0
Q4	10	0	0	0	0
Q5	9	1	0	0	0

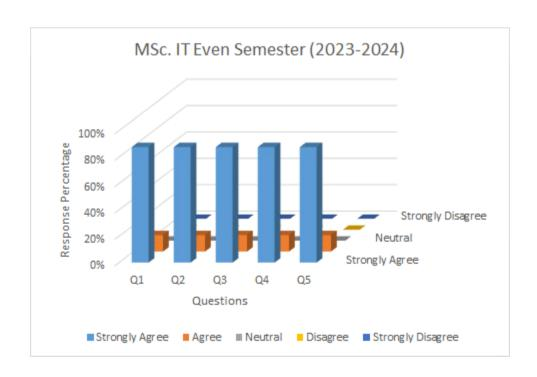




Even Semester

Total Number of Responses: 08

	Strongly Agree	Agree	Neutral	Disagree	Strongly Disagree
Q1	7	1	0	0	0
Q2	7	1	0	0	0
Q3	7	1	0	0	0
Q4	7	1	0	0	0
Q5	7	1	0	0	0



Analysis: